

VBA216



GENERAL

These cast brass two-way ball valves are used for modulating control of hot / chilled water in heating, ventilating and air conditioning systems.

Honeywell CN7505A2001(5N.m), CN7510A2001(10N.m), CN7220A2007(20N.m) are recommendated to be used with VBA216 series.

PRODUCT DATA

FEATURES

- Cast brass with BSPP.
- Low seat leakage rate.
- Spring supply seat for long life span.
- Excellent self-clean function.
- Accurate positioning to ensure state-of-the-art temperature control.
- Easy mounting of directly coupled with electric actuator.

SPECIFICATIONS

Rated rotary angle Nominal pressure rating Flow characteristic Rangeability Leakage rate Valve body End connections Material Dimensions Trim Seat Ball Stem Medium Working temperature

90° (adjustable) PN16 Equal percentage 300:1 ≤0.01% of k_{VS} BSPP

Cast Brass See Fig.1

Reinforced PTFE Stainless Steel Stainless Steel

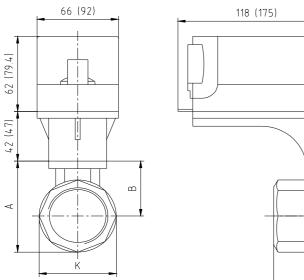
Chilled and hot water -5 ... 120 ℃

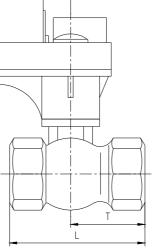
SIZES AND FLOW CAPACITIES

Table 1. Sizes and flow capacities

	Valve	Actuator		
Order Number	Valve Size	Kvs	Close-off(Psig)	Recommendatory Actuator Torque
VBA216-020P	DN20	6.3	116	5N.m
VBA216-025P	DN25	10	116	5N.m
VBA216-032P	DN32	16	116	5N.m
VBA216-040P	DN40	26	116	10N.m
VBA216-050P	DN50	41	116	10N.m
VBA216-065P	DN65	51	116	20N.m
VBA216-080P	DN80	81	116	20N.m

DIMENSIONS





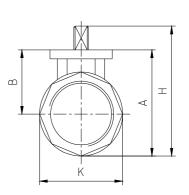


Fig. 1

OS#	DN		I	т	К	А	В	Н
	mm	In	L	1	IX.	~	В	
VBA216-020P	20	3⁄4	60	34	38	49.5	30.5	60.5
VBA216-025P	25	1	65	38.5	44	56	34	67
VBA216-032P	32	1 1⁄4	75	45	54	65	38	76
VBA216-040P	40	1 1⁄2	85	51.5	60	78	48	89
VBA216-050P	50	2	95	56.5	73	90	53.5	101
VBA216-065P	65	2 1/2	115	63.5	92	110	64	122
VBA216-080P	80	3	130	83	109	127.5	73	140

Installation

- Vertical installation of horizontal piping or horizontal installation of vertical piping.
- When mounting the actuator in the fields, before installing the actuator, use an adjustable wrench to manually rotate the valve stem several times. This rotation breaks the torque that may have built up during long-term storage.
- Pay attention to medium flow direction, make sure the valve to move in the proper direction, wire the input lines to the electric actuator correctly.

